SUPPORTING INFECTIOUS DISEASE RESEARCH

Monoclonal Anti-Cryptosporidium parvum Oocyst Wall, Clone 16E7 (produced in vitro)

Catalog No. NR-14810

This reagent is the tangible property of the U.S. Government.

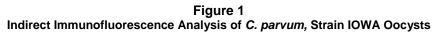
Product Description: Mouse monoclonal antibody against purified protein from *Cryptosporidium parvum* (*C. parvum*) oocyst wall was produced *in vitro* from hybridoma clone 16E7.

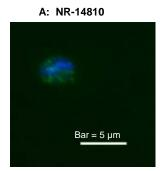
Lot: 59469451

Manufacturing Date: 24NOV2010

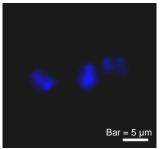
TEST	SPECIFICATIONS	RESULTS
Antibody Isotype Determination	Report results	IgMλ
Functional Activity by Indirect Immunofluorescence Assay (IFA) ¹ NR-14810 Secondary antibody alone	Report results Report results	Moderate punctate fluorescence observed (Figure 1A) No fluorescence observed (Figure 1B)
Sterility	0.22 µm filter-sterilized	0.22 µm filter-sterilized

¹Unfixed oocysts of *C. parvum*, strain IOWA were stained with a 1:150 dilution of NR-14810 followed by Alexa Fluor[®] 488 goat anti-mouse IgM (Invitrogen[™] A-21042), resulting in green fluorescence localized to the oocyst wall. Sporozoite nuclei were stained (blue) with 4',6-diamidino-2-phenylindole (DAPI).





B: Secondary antibody only



Date: 08 FEB 2011

Signature:

Title:

Technical Manager, BEI Authentication or designee

ATCC[®], on behalf of BEI Resources, hereby represents and warrants that the material provided under this certificate has been subjected by the contractor to the tests and procedures specified and that the results described, along with any other data provided in this certificate, are true and accurate to the best of ATCC[®]'s knowledge.



You are authorized to use this product for research use only. It is not intended for human use.

Biodefense and Emerging Infections Research Resources Repository www.beiresources.org

ATCC[®] is a trademark of the American Type Culture Collection.

E-mail: <u>contact@beiresources.org</u> Tel: 800-359-7370 Fax: 703-365-2898