

Certificate of Analysis for NR-8150

Ferret Orthologue of Homo sapiens IL1B, Reverse Primer

Catalog No. NR-8150

This reagent is the tangible property of the U.S. Government.

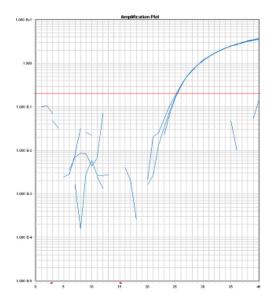
Product Description: NR-8150 pairs with NR-8149 to amplify the ferret (*Mustela putoris furo*) orthologue of *Homo sapiens* IL1B (interleukin 1, beta), (NCBI GeneID: 3553).

Lot: 1076 Manufacturing Date: 14JUN2007

TEST	SPECIFICATIONS	RESULTS
PCR Amplification ¹		
Recommended primer concentration	Report results	500 nM
Observed C _T	Report results	25.2 (see Figure 1)
Product T _m	Report results	79.5°C (see Figure 2)
Amplification and Sequence Verification ²	IL1B	IL1B
Content (OD ₂₆₀)	Report results	1.95
Content (µg)	Report results	65.01
Content (pmol)	Report results	9260.05
Volume Needed for 100 μM Solution (μL)	Report results	92.60
Purity by HPLC	> 75%	94.67% (see Figure 3)

¹Real-time PCR assay with a standard cDNA template derived from mitogen-activated ferret (*Mustela putoris furo*) PBMCs, splenocytes and lung tissue.

²The PCR product of the target gene was cloned into pCR[®]2.1-TOPO[®]. Plasmid DNA was sequenced using the M13 reverse primer. Sequence identities were verified by BLASTN analysis against the NCBI database.



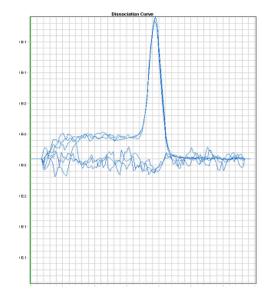


Figure 1. Amplicon amplification (ΔRh versus Cycle Number).

Figure 2. Amplicon dissociation (Derivative versus Temperature (°C)).

800-359-7370



Certificate of Analysis for NR-8150

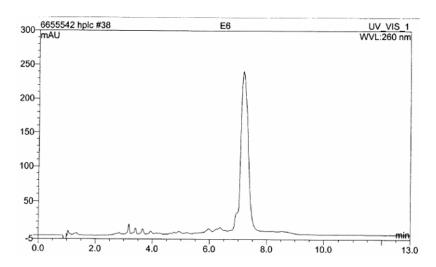


Figure 3. HPLC trace of purified oligonucleotide (Absorbance versus Elution Time).

Date: 17 JAN 2008 **Signature:** Signature on File

Title: Technical Manager, BEI Authentication or designee

ATCC®, on behalf of BEI Resources, hereby represents and warrants that the material provided under this certificate has been subjected by the contractor to the tests and procedures specified and that the results described, along with any other data provided in this certificate, are true and accurate to the best of ATCC®'s knowledge.

ATCC® is a trademark of the American Type Culture Collection.

You are authorized to use this product for research use only. It is not intended for human use.

800-359-7370

Fax: 703-365-2898